GI140/55





FLOW	HEAD	SPEED	EFFICIENCY
@ BEP	@ BEP	@ BEP	@ BEP
55 m³/hr 240 usgpm	140 mtrs 460 '	1900 rpm	79%

AT A GLANCE		
Suction Size	125 mm	5 "
Discharge Size	80 mm	3 "
Solids Handling	13 mm (min)	0.50 " (min)
Max Flow	170 m³/hr	750 usgpm
Max Head	64 mtrs	210 '
Max Speed	1900 rpm	

DIESEL ENGINE SPECIFI	CATION	CHOOSE DIESEL	
Fuel Tank Size	450 Itrs	119 usg	
Fuel Burn/hr @ BEP	8 ltrs/hr	2.10 usgph	
Rated Power @ BEP 26 kW		45 hp	
Model	Deutz TD2.9		
Emissions	EU Stage V		
Max Power	55 kW	74 hp	

ELECTRIC MOTOR SPECIFICATION		CHOOSE ELECTRIC	
Model	WEG / ABB 415V 3 phase 50Hz		
Standard	IEC3		
Rated Power	55 kW	74 hp	
Enclosure	TEFC		
Nominal Speed	1500 rpm		
Frame	250		

FEATURES & BENEFITS	
Indefinate Dry-Run capabilities	
Auto Start/Stop	
UK Manufactured	
Cycloseal – advanced mechanical seal that extends seal life, reduces seal failures and maximises untime	



To empty an Olympic Swimming Pool (2,500,000 litres) at Max Flow (170 m³/hr)

DXB3

NET WEIGHT 2350 kgs 5180 lbs

 $L \times W \times H$ 2.85 × 1.20 × 2.00 mtr 112 × 47 × 78 '

DIIIV	DC	DEC	EIC	ΔΤΙΛΝ
	1-0-1	446	1416	

Model	CRP80RB327		
	Type: Cornell liquid tolerant diaphragm vacuum pump CORNELL		
Priming System	Air Removal Capability: 50 cfm		
	Priming Chamber: Cornell optimised priming chamber design and valve linkage for maximum reliability and zero carryover		
	Discharge Check Valve: Patented Cornell Non return valve with optional 90 degree discharge and heavy duty flapper		
	Run Dry: Indefinite capability		
Impeller	Type: Seven Vane Enclosed Clear Liquids Impeller design providing optimal efficiency		
	Size: 327 mm (12.87 ")		
Volute	Heavy duty GG30 Gray Iron with 125# flanges		
Mechanical Seal	Tungsten Carbide v Silicon Carbide		
Bearing & Shaft	Heavy-duty bearing housing with dual angular contact bearings on drive end and heavy duty shaft		

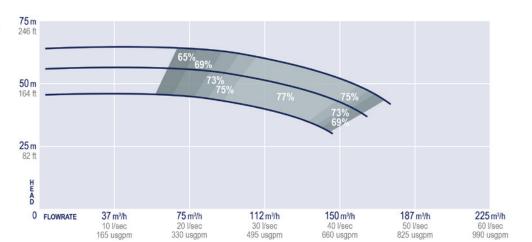


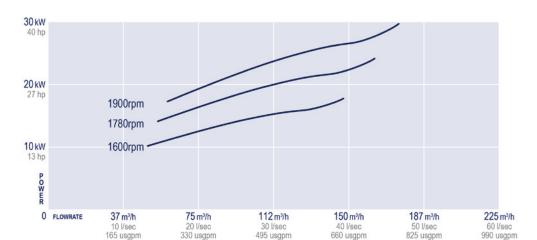


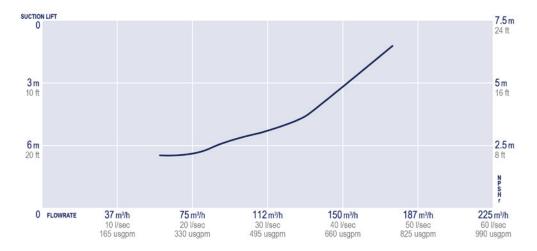




DXB, AT YOUR SERVICE







MARKETS











AROUND YOUR CLOCK, **AROUND YOUR WORLD®**

Anywhere, Anytime... DXB specialise in designing bespoke solutions to your fluid handling challenges.



WORLD CLASS ECO-FRIENDLY PRODUCTS

Like you, we care about the environment, which is why our efficient pumpsets use stage 5 emission compliant engines as standard.



WARRANTY & AFTERCARE

Our aftermarket team are here to support your business for the life of the pumpset. All products come with market leading warranty period for the absolute peace of mind.



REAL TIME ASSET CONTROL

Downtime isn't an option. All our pumpsets can be remotely monitored for ultimate asset control and performance.



YOUR TRUSTED PARTNER

Our customers support us, we support them. We're partners!