# GI140/70





FLOW	HEAD	SPEED	EFFICIENCY
@ BEP	@ BEP	@ BEP	@ BEP
150 m³/hr 670 usgpm	71 mtrs 233 '	1800 rpm	72%

AT A GLANCE		
Suction Size	150 mm	6 "
Discharge Size	80 mm	3 "
Solids Handling	13 mm (min)	0.50 " (min)
Max Flow	190 m³/hr	840 usgpm
Max Head	77 mtrs	253 '
Max Speed	1800 rpm	

DIESEL ENGINE SPECIFICATION		CHOOSE DIESEL	
Fuel Tank Size	450 Itrs	119 usg	
Fuel Burn/hr @ BEP	12 ltrs/hr	3.20 usgph	
Rated Power @ BEP	41 kW	55 hp	
Model	Deutz	TD2.9	
Emissions	EU Stage V		
Max Power	55 kW	74 hp	

ELECTRIC MOTOR SPECIFICATION	
WEG / ABB 415V 3 phase 50Hz	
IEC3	
55 kW	74 hp
TEFC	
1500 rpm	
250	
	WEG / ABB 415 IE 55 kW TE 1500

FEATURES & BENEFITS
Indefinate Dry-Run capabilities
Auto Start/Stop
UK Manufactured
Cycloseal – advanced mechanical seal that extends seal life, reduces seal failures and maximises uptime



To empty an Olympic Swimming Pool (2,500,000 litres) at Max Flow (190 m³/hr) DXB3

**NET WEIGHT** 2350 kgs 5180 lbs

 $L \times W \times H$ 2.85 × 1.20 × 2.00 mtr 112 × 47 × 78 '

DIIM	P SPF	ULIUV.	TIAL
FILIM	IS VEE	6 1 3 1 6 4 T	

Model	CRP80HC376
	Type: Cornell liquid tolerant diaphragm vacuum pump CORNELL
	Air Removal Capability: 50 cfm
Priming System	<b>Priming Chamber:</b> Cornell optimised priming chamber design and valve linkage for maximum reliability and zero carryover
	<b>Discharge Check Valve:</b> Patented Cornell Non return valve with optional 90 degree discharge and heavy duty flapper
	Run Dry: Indefinite capability
Impeller	<b>Type:</b> Six Vane, CA6NM Enclosed Clear Liquids Impeller design providing long life & optimal efficiency
	<b>Size:</b> 376 mm (14.80 ")
Volute	Heavy duty GG30 Gray Iron with 125# flanges
Mechanical Seal	Tungsten Carbide v Silicon Carbide
Bearing & Shaft	Heavy-duty bearing housing with dual angular contact bearings on drive end and heavy duty shaft





ALL DATA IS FOR GUIDANCE PURPOSES ONLY





## AROUND YOUR CLOCK, **AROUND YOUR WORLD®**

Anywhere, Anytime... DXB specialise in designing bespoke solutions to your fluid handling challenges.



### **WORLD CLASS ECO-FRIENDLY PRODUCTS**

Like you, we care about the environment, which is why our efficient pumpsets use stage 5 emission compliant engines as standard.



#### **WARRANTY & AFTERCARE**

Our aftermarket team are here to support your business for the life of the pumpset. All products come with market leading warranty period for the absolute peace of mind.



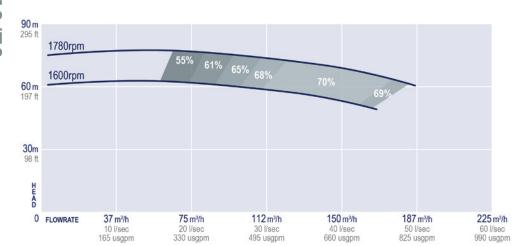
#### **REAL TIME ASSET CONTROL**

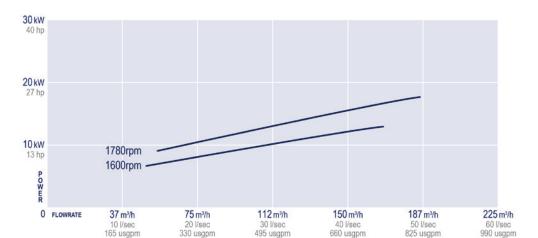
Downtime isn't an option. All our pumpsets can be remotely monitored for ultimate asset control and performance.

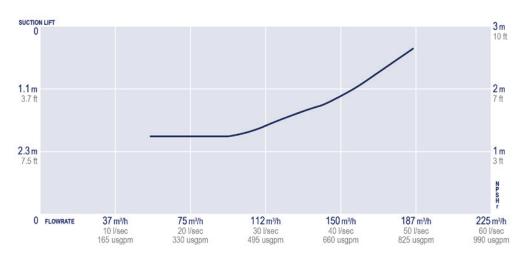


#### YOUR TRUSTED PARTNER

Our customers support us, we support them. We're partners!







# **MARKETS**







