# SP3500/70 🧼





**EFFICIENCY FLOW** HEAD **SPEED** @ BEP @ BEP @ BEP @ BEP 3790 m<sup>3</sup>/hr 67 mtrs 85% 900 rpm 16690 usgpm 220'

AT A GLANCE		
Suction Size	450 mm	18 "
Discharge Size	450 mm	18 "
Solids Handling	114 mm (min)	4.50 " (min)
Max Flow	5450 m <sup>3</sup> /hr	24000 usgpm
Max Head	98 mtrs	322 '
Max Speed	900 rpm	

DIESEL ENGINE SPECIFICATION		CHOOSE DIESEL
Fuel Tank Size	450 Itrs	119 usg
Fuel Burn/hr @ BEP	244 ltrs/hr	64.50 usgph
Rated Power @ BEP	811 kW	1088 hp
Model	CAT 3512	
Emissions	Non Certified	
Max Power	1119 kW	1500 hp



#### **FEATURES & BENEFITS**

Indefinate Dry-Run capabilities

Auto Start/Stop

**UK Manufactured** 

Cycloseal – advanced mechanical seal that extends seal life, reduces seal failures and maximises uptime



To empty an Olympic Swimming Pool (2,500,000 litres) at Max Flow (5450 m3/hr)

ALL DATA IS FOR GUIDANCE PURPOSES ONLY



## PLEASE GET IN TOUCH FOR **MORE DETAILS ON PUMP SIZE**

PUMP SPECIFICATION		
Model	CRP450NHG864	
Priming System	Type: Cornell liquid tolerant diaphragm vacuum pump	
	Air Removal Capability: 50 cfm	
	<b>Priming Chamber:</b> Cornell optimised priming chamber design and valve linkage for maximum reliability and zero carryover	
	<b>Discharge Check Valve:</b> Patented Cornell Non return valve with optional 90 degree discharge and heavy duty flapper	
	Run Dry: Indefinite capability	
Impeller	<b>Type:</b> Three Vane, Ductile Iron Enclosed Solids Handling Impeller design for large spherical solids pass through whilst providing optimal efficiency	
	Size: 864 mm (34.02 ")	
Volute	Heavy duty Ductile Iron with 125# flanges	
Mechanical Seal	Tungsten Carbide v Silicon Carbide	
Bearing & Shaft	Heavy-duty bearing housing with dual angular contact bearings on drive end and heavy duty shaft	







#### DXB, AT YOUR SERVICE



#### AROUND YOUR CLOCK, **AROUND YOUR WORLD®**

Anywhere, Anytime... DXB specialise in designing bespoke solutions to your fluid handling challenges.



#### **WORLD CLASS ECO-FRIENDLY PRODUCTS**

Like you, we care about the environment, which is why our efficient pumpsets use stage 5 emission compliant engines as standard.



#### **WARRANTY & AFTERCARE**

Our aftermarket team are here to support your business for the life of the pumpset. All products come with market leading warranty period for the absolute peace of mind.



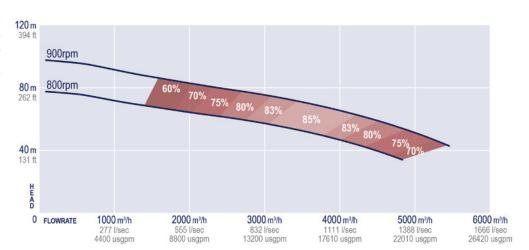
#### **REAL TIME ASSET CONTROL**

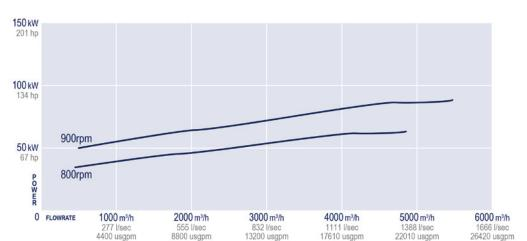
Downtime isn't an option. All our pumpsets can be remotely monitored for ultimate asset control and performance.

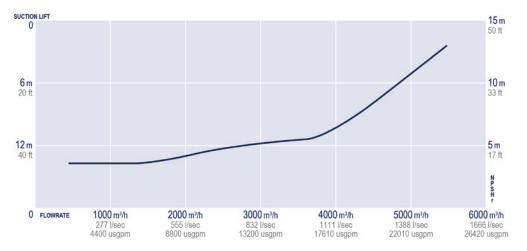


#### YOUR TRUSTED PARTNER

Our customers support us, we support them. We're partners!







### **MARKETS**









