# WW500/65 WARRIOR CUTTER





FLOW @BEP 634 m³/hr 2791 usgpm	HEAD @ BEP 61 mtrs 200 '		SPEED @ BEP 1800 rpm		EFFICIENCY @ BEP 72%	
AT A GLANCE						
Suction Size		2	00 mm		8 "	
Discharge Size		200 mm			8 "	
Solids Handling		76 mm			3.00 "	
Max Flow		683 m <sup>3</sup> /hr			3000 usgpm	
Max Head		90 mtrs			295 '	
Max Speed			1800	) rpm	ı	

DIESEL ENGINE SPECIFICATION CHOOSE DIESE		
Fuel Tank Size	450 Itrs	119 usg
Fuel Burn/hr @ BEP	44 ltrs/hr	11.62 usgph
Rated Power @ BEP	146 kW	196 hp
Model	DEUTZ 1	CD6.1L4
Emissions	EU Stage V	
Max Power	180 kW	240 hp

ELECTRIC MOTOR SPECIFICATION CHOOSE ELECTRIC		
Model	WEG / ABB 415	5V 3 phase 60Hz
Standard	IE	C3
Rated Power	185 kW	248 hp
Enclosure	TE	FC
Nominal Speed	1800	) rpm
Frame	3	15

#### **FEATURES & BENEFITS**

Auto Start/Stop		
UK Manufactured		

Spark Arrestor		
RIGSAFE Shutdown Valve		

Indefinite Dry-Run capabilities

Cycloseal - advanced mechanical seal that extends seal life, reduces seal failures and maximises uptime



To empty an Olympic Swimming Pool (2,500,000 litres) at Max Flow (683 m<sup>3</sup>/hr)

**DXB4** 1,00 0.5 DB

> **NET WEIGHT** 3750 kgs 8270 lbs

 $L \times W \times H$ 3.70 × 1.40 × 2.00 mtr 146 × 55 × 80

PUMP SPECIFICATION		
Model	CRP150NHWB409	
	Type: Cornell liquid tolerant   diaphragm vacuum pump CORNELL	
	Air Removal Capability: 50 cfm	
Priming System	<b>Priming Chamber:</b> Cornell optimised priming chamber design and valve linkage for maximum reliability and zero carryover	
	<b>Discharge Check Valve:</b> Patented Cornell Non return valve with optional 90 degree discharge and heavy duty flapper	
	Run Dry: Indefinite capability	
Impeller	<b>Type:</b> Two Vane, WasteWarrior unique cutting impeller design for ragging conditions	
	Size: 409 mm (16.12 ")	
Volute	Heavy duty GG30 Gray Iron with 125# flanges	
Mechanical Seal	Tungsten Carbide v Silicon Carbide	
Bearing & Shaft	Heavy-duty bearing housing with dual angular contact bearings on drive end and heavy duty shaft	



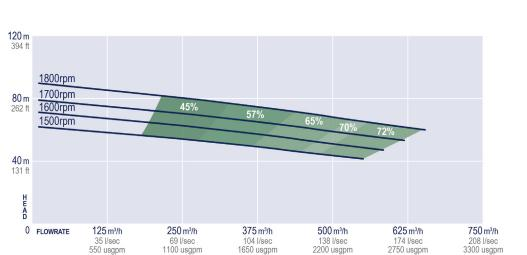


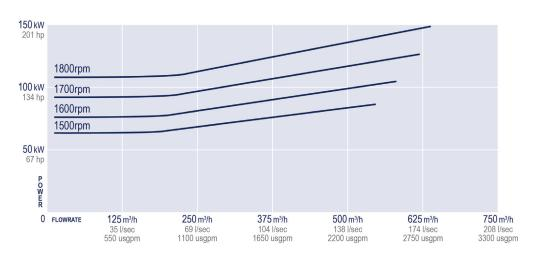
ALL DATA IS FOR GUIDANCE PURPOSES ONLY

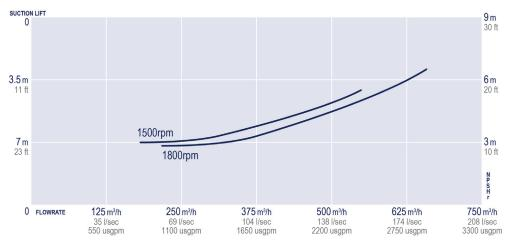
🧈 +44(0)1473 833939 | 🔤 SALES@DXBINTEGRATE.COM | 🕨 WWW.DXBINTEGRATE.COM

### **AROUND YOUR CLOCK, AROUND YOUR WORLD®**

#### PERFORMANCE CHART (FOR GUIDANCE ONLY)







MARKETS



#### DXB, AT YOUR SERVICE

#### AROUND YOUR CLOCK, AROUND YOUR WORLD®

Anywhere, Anytime... DXB specialise in designing bespoke solutions to your fluid handling challenges.



#### WORLD CLASS ECO-FRIENDLY PRODUCTS

Like you, we care about the environment, which is why our efficient pumpsets use stage 5 emission compliant engines as standard.



#### **WARRANTY & AFTERCARE**

Our aftermarket team are here to support your business for the life of the pumpset. All products come with market leading warranty period for the absolute peace of mind.



#### **REAL TIME ASSET CONTROL**

Downtime isn't an option. All our pumpsets can be remotely monitored for ultimate asset control and performance.



#### YOUR TRUSTED PARTNER

Our customers support us, we support them. We're partners!

WASTEWATER

## → +44(0)1473 833939 | SALES@DXBINTEGRATE.COM | NWW.DXBINTEGRATE.COM